BRETON TOWNHOME



STYLE A2 – 1365 SQ.FT.

STYLE B2 – 1356 SQ.FT.





BRETON TOWNHOME

STYLE A1 – 1373 SQ.FT. STYLE A2 – 1365 SQ.FT. STYLE B1 – 1365 SQ.FT. STYLE B2 – 1356 SQ.FT. STYLE B3 – 1363 SQ.FT.



| ADDITIONAL STEPS | ADDITIONAL STEPS | |
|-------------------|-------------------|--|
| AS REQ'D BY GRADE | AS REQ'D BY GRADE | |
| | | |
| | | |



All illustrations are artist's concept. Specifications, terms, prices and conditions are subject to change without notice. Actual usable floor space may vary from the stated floor area. These floorplans and room dimensions apply to style 'A1' of this model type and may vary according to style. Please see sales representative for details. Location of furnace, hot water tank and support posts and beams are determined by the HVAC designer and architect respectively. Number of exterior steps may vary depending on the lot and the grading of individual home sites. E. & O.E. June 2019. S3-1601-A1

BRETON END TOWNHOME



STYLE A - 1415 SQ.FT.

STYLE B - 1407 SQ.FT.







BRETON END TOWNHOME



| | ADDITIONAL STEPS | |
|-------------------|--------------------|--|
| AS REQ10 BY GRADE | A\$ REQ'D BY GRADE | |



All illustrations are artist's concept. Specifications, terms, prices and conditions are subject to change without notice. Actual usable floor space may vary from the stated floor area. These floorplans and room dimensions apply to style 'A' of this model type and may vary according to style. Please see sales representative for details. Location of furnace, hot water tank and support posts and beams are determined by the HVAC designer and architect respectively. Number of exterior steps may vary depending on the lot and the grading of individual home sites. E. & O.E. June 2019. S3-1601-END-A

HAMPTON TOWNHOME



STYLE A1 – 1517 SQ.FT.

STYLE B1 - 1506 SQ.FT.





HAMPTON TOWNHOME

STYLE A1 – 1517 SQ.FT. STYLE A2 – 1509 SQ.FT. STYLE A3 – 1509 SQ.FT. STYLE A4 – 1515 SQ.FT. STYLE B1 – 1506 SQ.FT. STYLE B2 – 1500 SQ.FT. STYLE B3 – 1506 SQ.FT. STYLE B4 – 1506 SQ.FT.



| | | | + | + | - | | | | | | | | |
|---|---|-------|------|-------|------|---|--|--|--|--|--|--|---|
| | | | | | | | | | | | | | |
| | Τ | ADD | TION | AL ST | FPS | 1 | | | | | | | |
| | | AS RI | EQ'D | BY GI | RADE | | | | | | | | _ |
| _ | | | | | | | | | | | | | _ |

| - | | 曲 ├─ | | | | _ | | _ |
|---|------------------|------|--|----------|------|---|------|---|
| | ADDITIONAL STEP | s | | | | | | |
| | AS REQ'D BY GRAD | ¢ | | | | | | |
| | | | | \vdash | | | | |

| _ | | | | | | | | | | _ |
|---|--|--|--|--|--|--|--|--|--|---|
| | | | | | | | | | | |
| _ | | | | | | | | | | |
| | | | | | | | | | | |
| _ | | | | | | | | | | |
| | | | | | | | | | | |



All illustrations are artist's concept. Specifications, terms, prices and conditions are subject to change without notice. Actual usable floor space may vary from the stated floor area. These floorplans and room dimensions apply to style 'A1' of this model type and may vary according to style. Please see sales representative for details. Location of furnace, hot water tank and support posts and beams are determined by the HVAC designer and architect respectively. Number of exterior steps may vary depending on the lot and the grading of individual home sites. E. & O.E. June 2019. S3-1603-A1

HAMPTON END TOWNHOME



STYLE A – 1564 SQ.FT.

STYLE B – 1556 SQ.FT.





HAMPTON END TOWNHOME



| | L | | | | I | | | | | | | |
|-------|-----------------|-----|-------|------|---|--|--|--|--|--|--|--|
| A | DDITIO S REQ | DN∳ | AL ST | EPS | | | | | | | | |
| A | S RÉQ | DE | BY G | RADE | | | | | | | | |
| | | Τ | | | | | | | | | | |

| | | | Н | | | | | | | | | | | | | | | | | | |
|--|---------------|--|---|--|--|--|--|--|--|--|--|--|--|--|--|--|--|--|--|--|---|
| | DITIC REQ' | | | | | | | | | | | | | | | | | | | | |
| | | | | | | | | | | | | | | | | | | | | | _ |



All illustrations are artist's concept. Specifications, terms, prices and conditions are subject to change without notice. Actual usable floor space may vary from the stated floor area. These floorplans and room dimensions apply to style 'A' of this model type and may vary according to style. Please see sales representative for details. Location of furnace, hot water tank and support posts and beams are determined by the HVAC designer and architect respectively. Number of exterior steps may vary depending on the lot and the grading of individual home sites. E. & O.E. June 2019. S3-1603-END-A

MONCTON CORNER TOWNHOME



STYLE B – 1465 SQ.FT.







MONCTON CORNER TOWNHOME

W/D



| ADDITIONAL STEPS AS REQ'D BY GRADE | ADDITIONAL STEPS AS Refor by GRADE |
|---------------------------------------|---------------------------------------|
| | |



All illustrations are artist's concept. Specifications, terms, prices and conditions are subject to change without notice. Actual usable floor space may vary from the stated floor area. These floorplans and room dimensions apply to style 'A' of this model type and may vary according to style. Please see sales representative for details. Location of furnace, hot water tank and support posts and beams are determined by the HVAC designer and architect respectively. Number of exterior steps may vary depending on the lot and the grading of individual home sites. E. & O.E. June 2019. S3-1602-COR-A

SHERBROOKE CORNER TOWNHOME

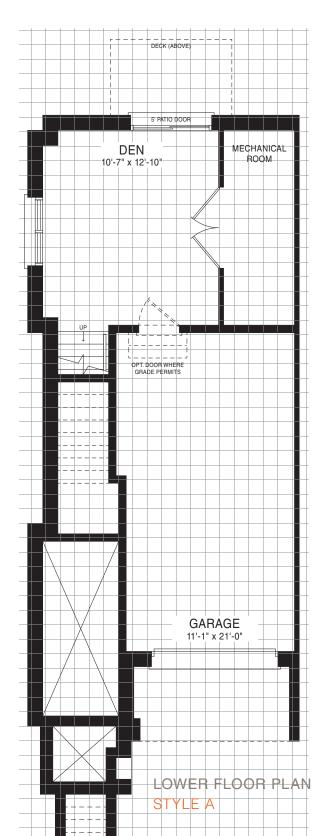


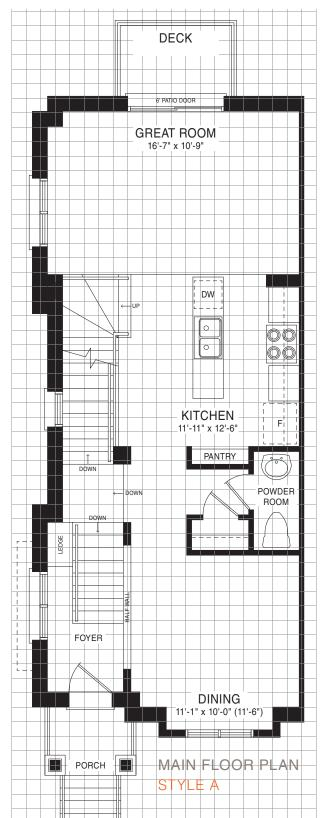
STYLE A - 1630 SQ.FT.

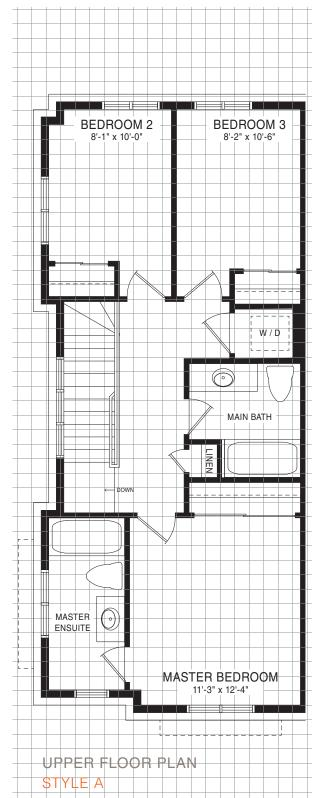




SHERBROOKE CORNER TOWNHOME







| ADDITIONAL STEPS | ADDITIONAL STEPS | | |
|-------------------|-------------------|--|--|
| AS REQ'D BY GRADE | AS REQ'D BY GRADE | | |
| | | | |
| | | | |
| AS REQ'D BY GRADE | AS REQ'D BY GRADE | | |



All illustrations are artist's concept. Specifications, terms, prices and conditions are subject to change without notice. Actual usable floor space may vary from the stated floor area. These floorplans and room dimensions apply to style 'A' of this model type and may vary according to style. Please see sales representative for details. Location of furnace, hot water tank and support posts and beams are determined by the HVAC designer and architect respectively. Number of exterior steps may vary depending on the lot and the grading of individual home sites. E. & O.E. June 2019. S3-1604-COR-A